

# **MAGIQ HOLLOW WALLWASH TRIMLESS**

Λ	~		c	7	7	
Δ	-<	~	~	•	•	_

base number

Temperature Options

1.To build a product code in our configurator select the specify button on the base model # product page

2. To build a manual product code on this datasheet choose from the options listed below in blue font and add the suffix to the base model #

### **GENERAL**

Series: Magiq Hollow Wallwash	
Brand: Prolicht	
Division: Architectural	
Mounting Type: Trimless	
Mounting Location: Ceiling	
Subcategory: Wallwash	

Division: Architectural
Mounting Type: Trimless
Mounting Location: Ceiling
Subcategory: Wallwash
PHYSICAL
Shape: Rectangle
Length (mm): 166
Length (in): 6 % 16
Width (mm): 35
Width (in): 1 3/8
Height (mm): 64
Height (in): 2 ½
Ceiling Thickness (mm): 12.5
Ceiling Thickness (in): 1/2
Min. Recessing Depth (mm): 100
Min. Recessing Depth (in): 3 15/16
Light Distribution: Asymmetric
Weight (kg): 0.525
Weight (lbs): 1.16
Holder Finish: WHI / BLK
Fixture Material: Aluminum Die Cast
Cut-out Measurements: 173mm / 6 13/16" x 42mm / 1 5/8"

ELECTRICAL
Lamp Type: LED (Zhaga Standard)
Input Wattage (W): 19
Total Output Wattage (W): 17.2
Dimming: Tri-Mode (Non-Dimming and Phase Dimming (120Vac only) and 0-10V Dimming)
Driver Included: No
Driver Location: Recessed Housing
Driver Type: Constant Current - Universal
Driver Class: Class 2
Housing: See components
Input Voltage (V): 120 - 277
Constant Current (MA): 700

### LED

Number of LEDs: 8

Lamp Life (hrs): 50000

Color Temperature (°K): 2700 / 3000 / 3500 / 4000 Max. Delivered Lumen (lm): 1270 / 1270 / 1513 / 1544 Nominal Lumen (lm): 1492 / 1492 / 1778 / 1814 CRI: >90 CRI Efficiency (%): 82.3

OPTICAL

Upon Request: Special Beam Angles

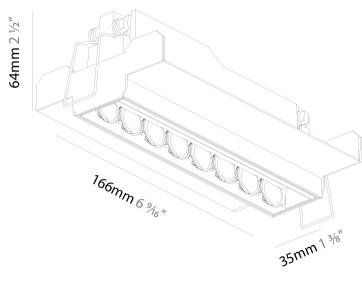
Upon Request: Special Color Temperature

## **RATINGS AND CERTIFICATIONS**

Certified By: CSA Certified to UL and CSA Standards IP rating: IP20

PROJECT TYPE SPECIFIER QUANTITY DATE















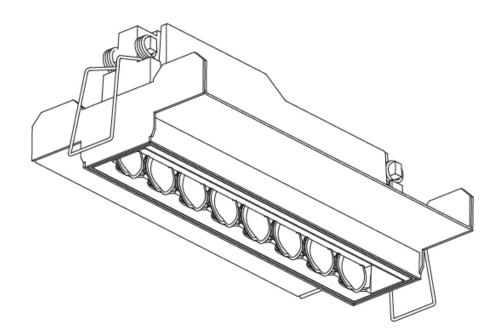




# MAGIQ HOLLOW WALLWASH TRIMLESS

A35577-

PROJECT	
TYPE	
SPECIFIER	
QUANTITY	
DATE	







# MAGIQ HOLLOW WALLWASH KORONA TRIMLESS

A35579		-	-
base number	Color	Finish	Finishes

1.To build a product code in our configurator select the specify button on the base model # product page

2. To build a manual product code on this datasheet choose from the options listed below in blue font and add the suffix to the base model #

### **GENERAL**

Series: Magiq Hollow Wallwash	
Subseries: Magiq Hollow Wallwash Korona	
Brand: Prolicht	
Division: Architectural	
Mounting Type: Trimless	
Mounting Location: Ceiling	
Subcategory: Wallwash	

Mounting Type: Trimless  Mounting Location: Ceiling  Subcategory: Wallwash  PHYSICAL  Shape: Rectangle  Length (mm): 166  Length (in): 6 % 6  Width (in): 35  Width (in): 1 %  Height (in): 64  Height (in): 2 ½  Ceiling Thickness (mm): 12.5
Subcategory: Wallwash  PHYSICAL  Shape: Rectangle  Length (mm): 166  Length (in): 6 $\frac{9}{16}$ Width (mm): 35  Width (in): 1 $\frac{1}{9}$ Height (mm): 64  Height (in): 2 $\frac{1}{2}$
PHYSICAL Shape: Rectangle Length (mm): 166 Length (in): 6 $\frac{9}{16}$ Width (mm): 35 Width (in): 1 $\frac{1}{9}$ Height (mm): 64 Height (in): 2 $\frac{1}{9}$
Shape: Rectangle Length (mm): 166 Length (in): $6^{9}/_{16}$ Width (mm): 35 Width (in): $1^{10}/_{16}$ Height (mm): 64 Height (in): $2^{10}/_{16}$
Length (mm): 166 Length (in): $6\sqrt[3]{}_{16}$ Width (mm): 35 Width (in): $1\sqrt[3]{}_{8}$ Height (mm): 64 Height (in): $2\sqrt[1]{}_{2}$
Length (in): $6\sqrt[3]{}_{16}$ Width (mm): $35$ Width (in): $1\sqrt[3]{}_{8}$ Height (mm): $64$ Height (in): $2\sqrt[1]{}_{2}$
Width (mm): 35 Width (in): $1\frac{3}{8}$ Height (mm): 64 Height (in): $2\frac{1}{2}$
Width (in): 1 \(^1\)\ge Height (mm): 64 Height (in): 2 \(^1\)\ge 1
Height (mm): 64 Height (in): 2 ½
Height (in): 2 ½
Ceiling Thickness (mm): 12.5
Ceiling Thickness (in): 1/2
Min. Recessing Depth (mm): 100
Min. Recessing Depth (in): 3 15/16
Light Distribution: Asymmetric
Weight (kg): 0.535
Weight (lbs): 1.18
Fixture Finish: SSR / BKV / CWI / CRY / HAB / UFT / ITA / RUA / FTG / MYG / LOD / PUS / FRO / FUP / KIA / POP / BLS / SPG / MEY / GOH / GUM / CHC / COM / ABZ / JAG / OBR / MOS / ROR

Holder Finish: WHI / BLK

Fixture Material: Aluminum Die Cast

Cut-out Measurements: 173mm / 6 13/16" x 42mm / 1 5/8"

### **ELECTRICAL**

LLLCTRICAL
Lamp Type: LED (Zhaga Standard)
Input Wattage (W): 19
Total Output Wattage (W): 17.2
Dimming: Tri-Mode (Non-Dimming and Phase Dimming (120Vac only) and 0-10V Dimming)
Driver Included: No
Driver Location: Recessed Housing
Driver Type: Constant Current - Universal
Driver Class: Class 2
Housing: See components
Input Voltage (V): 120 - 277
Constant Current (MA): 700

## LED

Number of LEDs: 8 Color Temperature (°K): 2700 / 3000 / 3500 / 4000 Max. Delivered Lumen (lm): 1270 / 1270 / 1513 / 1544 Nominal Lumen (lm): 1492 / 1492 / 1778 / 1814 Lamp Life (hrs): 50000 Upon Request: Special Color Temperature

Upon Request: Special Beam Angles

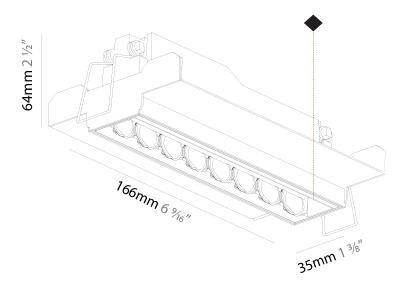
## **RATINGS AND CERTIFICATIONS**

Certified By: CSA Certified to UL and CSA Standards

19 rating: 1920. © 2024, T 1800-388-3382, F 416-247-9319, www.zaneen.com



















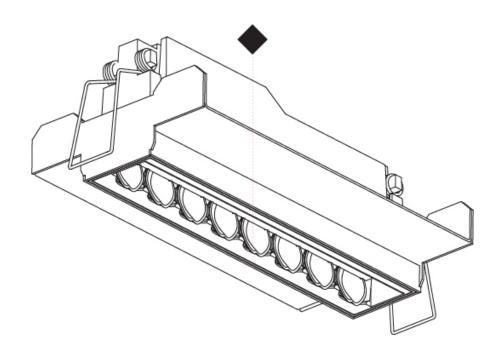




# MAGIQ HOLLOW WALLWASH KORONA TRIMLESS

A35579-

PROJECT		
TYPE		
SPECIFIER		
QUANTITY		
DATE		







# **MAGIQ HOLLOW WALLWASH**

**COLOR FINISH CHART** 

PROJECT			
TYPE			
SPECIFIER			
QUANTITY			
DATE			

### **Fixture Finish**



### **Holder Finish**









# **MAGIQ HOLLOW WALLWASH**

PROJECT			
TYPE			
SPECIFIER			
QUANTITY			
DATE			

## **LEGEND**

					T
<u></u>	floor-mounted	¥	pivotable	⊛	special LED (upon request) RGB, RGBW, tunable, gold+, meat+, art+, fashion+
7	wall and ceiling: recessed and surface mounted	S	rotating	0	warm dim / natural dimming LED
$\uparrow$	ceiling-mounted and wall-mounted	¥	illuminate tilted	0	rechargeable battery powered
$\rightarrow$	wall-mounted	I	color of suspension cable	in the second	fixture with natural vivid LED (upon request)
Y	omni-directional light distribution		length of suspension cable	CRI	color rendering index
lack	direct light distribution		reflector degree selection	(K)	color temperature
X	direct/indirect light distribution	s s	super spot	LM	lumen (luminous flux)
Y	indirect light distribution	*	lens	₩	efficacy (lumens per watt)
	asymmetric light distribution	8	lens pack	UGR	Unified Glare Rating (UGR) range from 5-40
X	aura light distribution	0	shine ring	*	marine grade (AISI 316 stainless steel)
R	round wall or ceiling cut-out	0	integrated shine ring with diffuser	30	walk on
$\Box$	square wall or ceiling cut-out	Ċ	free individual colors 01-29	<b>②</b>	drive on
£	the supplied jig specifies the cutout dimensions	<u>c</u>	individual colors: 00 (free of charge), 01-25 (extra charge)	DSC	Dark Sky Compliance
<b>d</b> •+D	minimum distance (meters) lamp - object	<b>♦</b>	luminaire part to be colored (F1)	Ġ	Americans with Disabilities Act (less than 4" off the wall located between 27"-84" from floor)
$\pm$	recessed depth		luminaire part to be colored (F2)		lamp protected against explosion
<u></u>	ceiling thickness in mm		luminaire part to be colored (F3)	4	blown glass using traditional methods by master glass blower
1	ceiling thickness selection		luminaire part to be colored (F4)	<b>●</b> ®	acoustic material
	dimmable DP (phase), DV (0-10V), DD (dali), DS (step-dim)		luminaire part to be colored (F5)		protection class I, protection insulation
Civaco	included or excluded LED driver/transformer/ control gear	•	color of 3-circuit adaptor		protection class II, protection insulation
8	separately switchable	$\odot$	indirect diffuser		ETL Certified to UL and CSA Standards
<b>9</b>	sensor	0	direct diffuser	c (ՄL) us	UL Certified to UL and CSA Standards
	remote control	0	ball-proof (upon request)	<b>(II</b> )	CSA Certified to UL and CSA Standards
9	available upon request	9	accessory	<b>(Z</b> )	Certified for North American Standards

## **IP RATING**

IP20	protected against ingress of solid bodies greater than 12.5mm (finger)
IP33	protected against ingress of solid bodies greater than 2.5mm protected against sprays of water up to 60 degrees from the vertical (rain)
IP40	protected against ingress of solid bodies greater than 1mm (wire) no protection against the ingress of moisture
IP43	protected against ingress of solid bodies greater than 1mm (wire) protected against sprays of water up to 60 degrees from the vertical (rain)
IP44	protected against ingress of solid bodies greater than 1mm (wire) protected against water splashed from all directions
IP54	protected against limited ingress of dust (wet rooms/covered outdoor areas) protected against water splashed from all directions
IP65	protected against ingress of dust protected against jets of water
IP66	protected against ingress of dust protected against powerful jets of water or heavy seas
IP67	protected against ingress of dust protected against immersion of water between 15cm - 1m for 30 minutes
IP68	protected against ingress of dust protected against immersion of water under pressure for long periods

## **IK RATING**

above the surface)

100000	2819904000 PA-24598000 DEVENOUS PARTIES O	
IK02	protected against 0.2 joules impact (equivalent to 0.25kg mass dropped from 80mm above the surface)	
<b>ІКОЗ</b>	protected against 0.35 joules impact (equivalent to 0.25kg mass dropped from 140mm above the surface)	
IK04	ected against 0.5 joules impact (equivalent to 0.25kg mass dropped from 200mm re the surface)	
IK05	protected against 0.7 joules impact (equivalent to 0.25kg mass dropped from 280mm above the surface)	
1K06	protected against 1 joules impact (equivalent to 0.25kg mass dropped from 400mm above the surface)	
IK07	protected against 2 joules impact (equivalent to 0.5kg mass dropped from 400mm above the surface)	
IK08	protected against 5 joules impact (equivalent to 1.7kg mass dropped from 300mm above the surface)	
IK09	protected against 10 joules impact (equivalent to 5.0kg mass dropped from 200mm above the surface)	

protected against 20 joules impact (equivalent to 5.0kg mass dropped from 400mm above the surface)

protected against 0.14 joules impact (equivalent to 0.25kg mass dropped from 56mm